

### Campus Open House






# Planning the Future of Your Campus... What is one big thing you want to see improved in the future?

#### **Improvement Priorities:**


- Commuter parking
- Dorm upgrades
- Upperclassman housing
- Lighting/Safety on walkways
- Accessibility
- Auditorium/Performing arts space
- More dining options

#### Planning the Future of Your Campus...




### **Campus Favorites:**

- Landscaping and open spaces
- Dormitory private bathrooms (want more)
- Lounges and common areas
- Study Areas
- Nature, nature, nature!!



#### **Improvement Priorities:**

- Commuter parking
- Dorm upgrades
- Upperclassman housing
- Lighting/Safety on walkways
- Accessibility
- Auditorium/Performing arts space
- More dining options



### **Campus Favorites:**

- Landscaping and open spaces
- Dormitory private bathrooms (want more)
- Lounges and common areas
- Study Areas
- Nature, **nature**, nature!!

Tell us about your experiences on campus.



- What are your favorite spaces on campus?
- What are your least favorite spaces on campus?
- Where do you feel unsafe on campus?
- on campus would you redevelop?

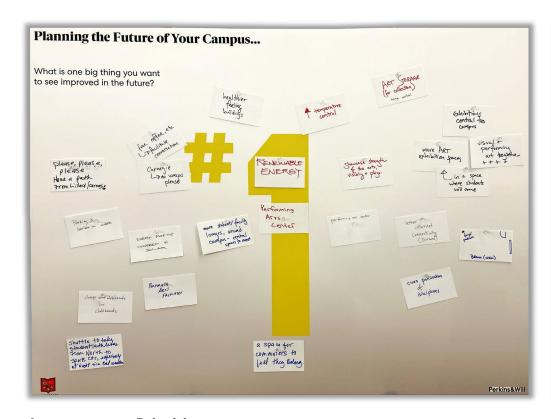


### Faculty Input Session at Glen Rowan House





### Faculty, Staff Input Session





### **Improvement Priorities:**

- Student/Faculty Lounges
- Coworking spaces
- Performing arts emphasis
- AC/Heating control
- Arts & Humanities Investment

#### **Campus Favorites:**

- Landscaping and open spaces
- Architectural history
- Socializing/coworking lounges (only a few)

### Faculty Input Session

Tell us about your experiences on campus.

- What are your favorite spaces on campus?
- What are your least favorite spaces on campus?
- Where do you feel unsafe on campus?
- on campus would you redevelop?



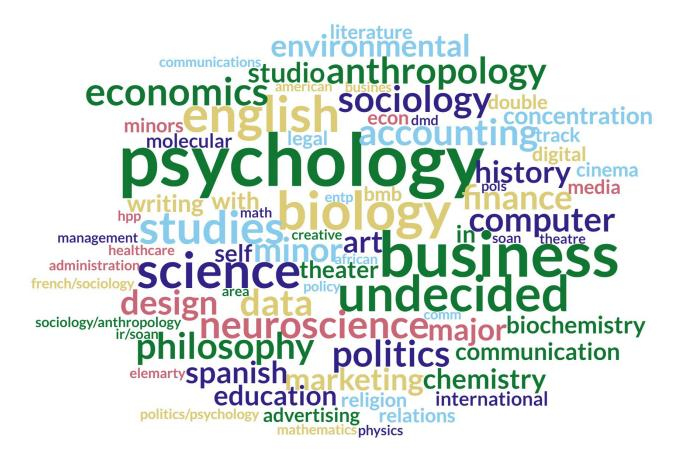
### **Student Survey**

171 Total Responses

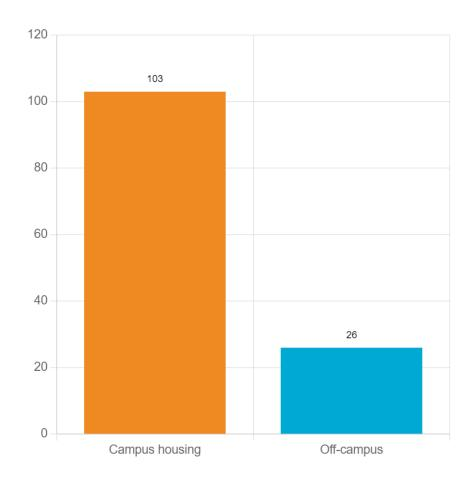
### How many years have you been at the college?

### 60 55 50 40 39 40 35 30 20 10 2-3 year 0-1 year 1-2 year 3-4 year 4-5 year

### List your major.



### Where are you living while attending Lake Forest College?



### Why do you live in on campus housing?

- More affordable
- Housing in and around Lake Forest is too expensive
- Better connections with other students
- More convenient
- International Student
- Freshman Dorms
- Student Athlete
- On Scholarship

### Why do you live in off-campus housing?

- Commuting is more financially feasible
- Poor on campus living conditions

# Where are your favorite and least favorite residence hall?

### Legend



Least Favorite



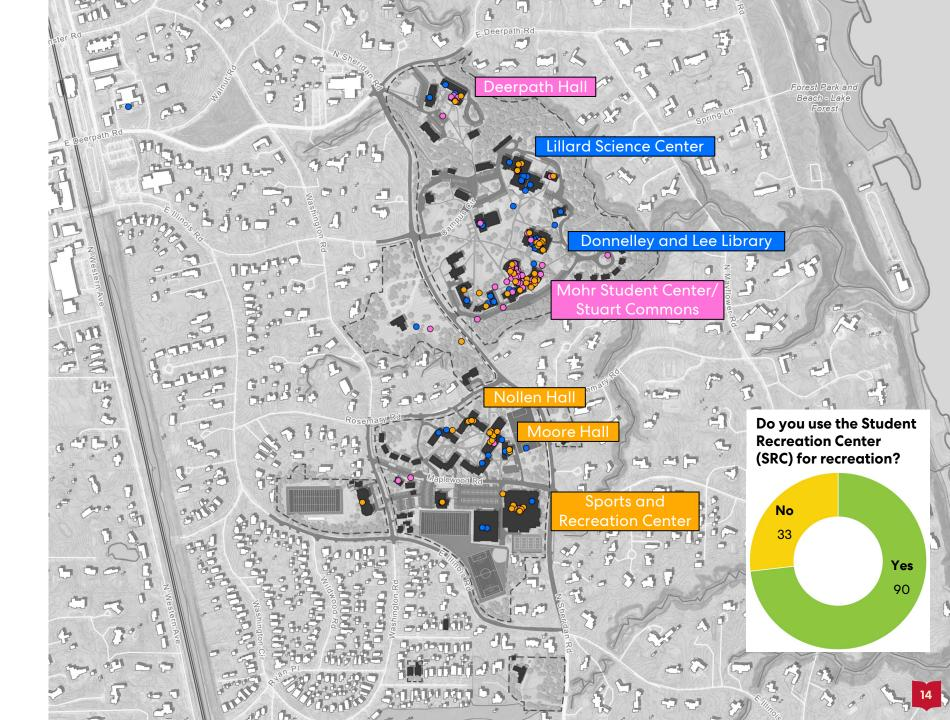
# Where do you typically Eat, Study, and Socialize?

### Legend

Eating

Studying

Socializing



What else can you tell us about campus spaces?
What types of spaces and amenities would improve your experience outside the classroom?

More parking spaces

Better and more **places for commuters** 

Snack options in study spaces (vending machines, coffee, etc.)

Investment in Student Center

More charging spaces

Additional **study spaces** (reservable, quiet areas)

More campus lighting

Additional dining options

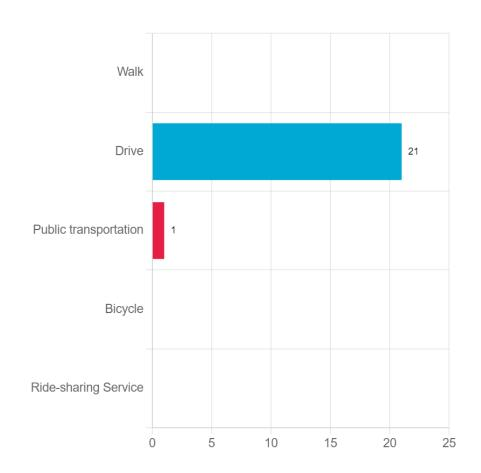
Better laundry machines in dorms

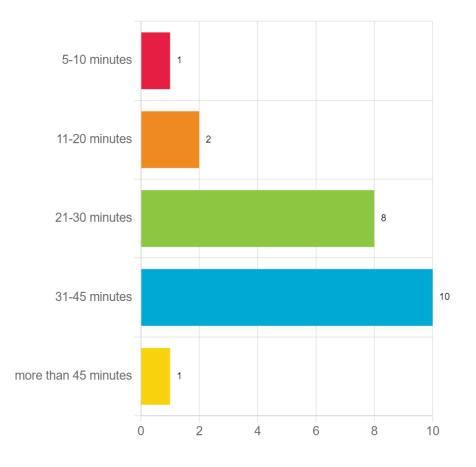
Lounges/socializing spaces

Kitchens/kitchenettes in dorms

### How do you typically commute to campus?

### How long is your typical one-way commute to campus?





### Where do you typically park?



# Where are your favorite and least favorite indoor spaces?

### Legend

Favorite

Least Favorite



### Where are your favorite and least favorite classrooms?

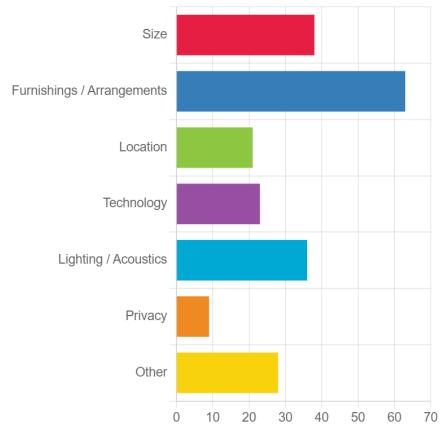
### Legend

Favorite

Least Favorite



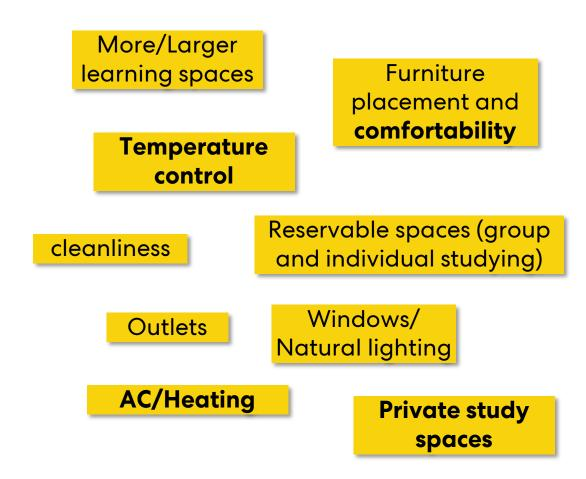
### What challenges do your least favorite classrooms present in your academic and learning experience?



### Other?

- Accessibility
- Pests
- Furniture placement and comfortability
- AC/Heating
- Windows/ Natural lighting
- Outlets

How can we improve your learning spaces (classrooms, study rooms, library, etc.)?



# Where do you typically enter campus?



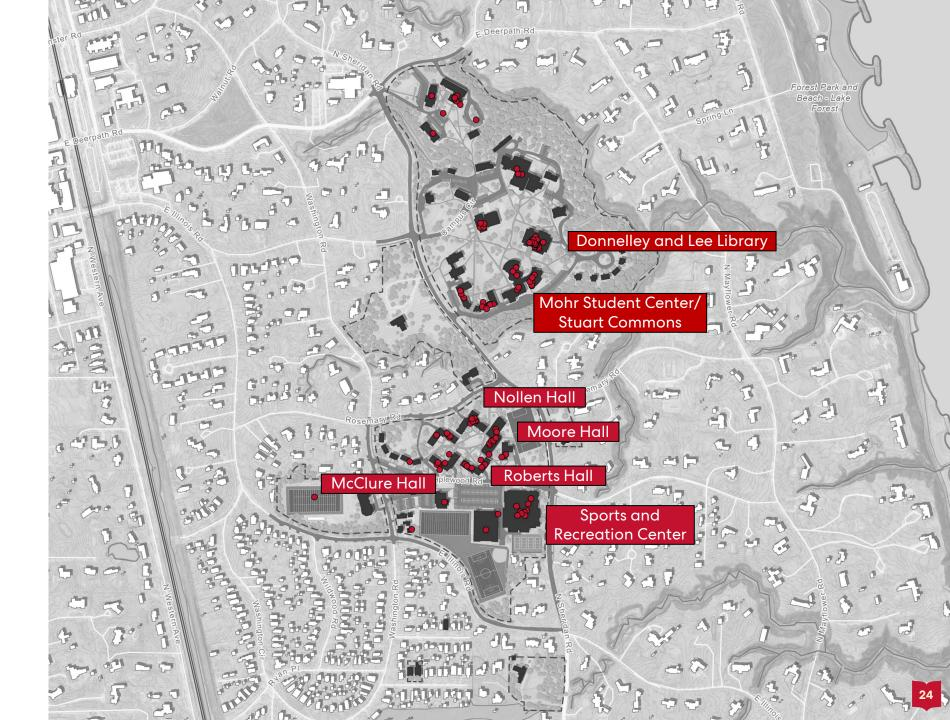
# Where can you be found most mornings?



Where can you be found most afternoons?



# Where can you be found most evenings?



## Where do you typically eat lunch?



# Where are your favorite outdoor places?



Where do pedestrians often run into conflict with cars?



Are there spaces where you feel unsafe?



Are there pathways or buildings with maintenance issues?



Are there pathways or buildings with accessibility challenges?



### How much do you agree with the following statements?

The campus is attractive and helps recruit and retain students, faculty, and staff.

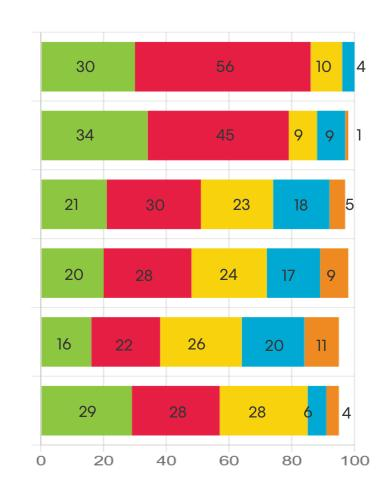
Campus edges are well defined and provide an attractive front to neighbors, visitors and others.

The campus' built environment supports a sense of community.

The campus has a strong physical presence in the local community.

The campus has a strong cultural presence in the local community.

The campus is welcoming to the surrounding community.



### Legend

Strongly agree

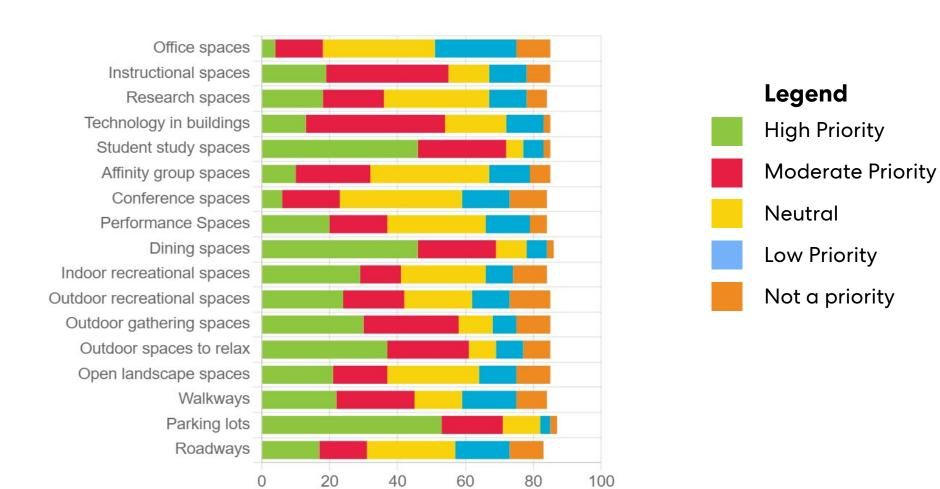
Somewhat Agree

Neutral

Somewhat Disagree

Strongly Agree

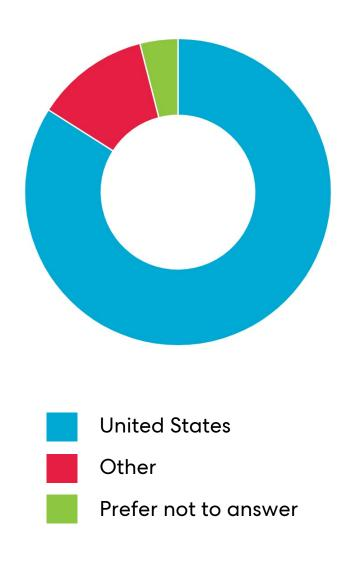
### How would you prioritize investment in the following campus spaces for the 10-year horizon?



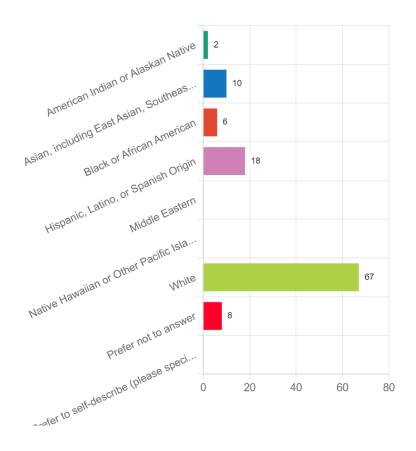
Are there any other thoughts or ideas you'd like to share to contribute to the 10-year Master Facility Plan?



### Please provide your country of origin.



### Please provide your race/ethnicity (select all that apply).

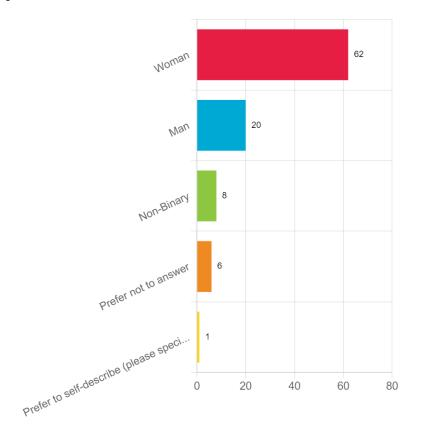


Are there any other racial, ethnic, or heritage groups that you consider yourself to be a part of?

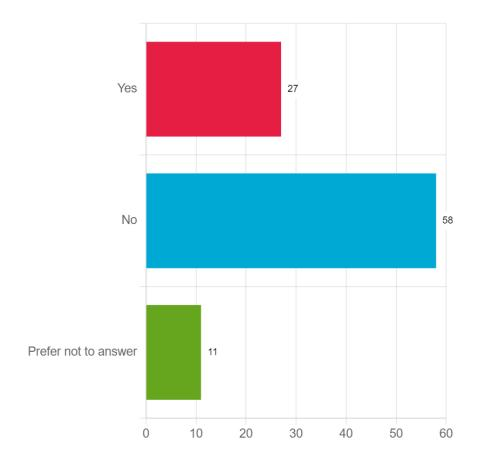
- Romanian-American
- German

### **Demographics**

How do you currently describe gender? We understand labels can be limiting, so if the following options do not adequately describe your gender, please self-describe below.



### Do you identify as part of the LGBTQIA+ community?

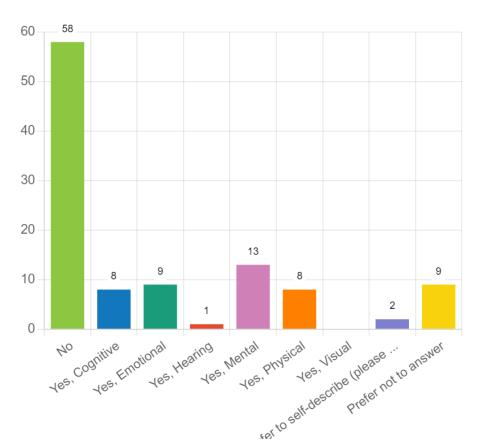


### Prefer to self-describe?

He/they

### **Demographics**

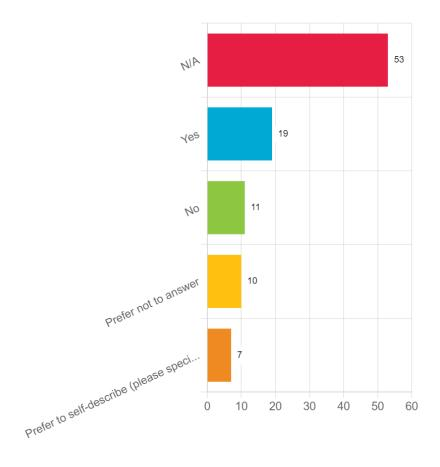
### Do you identify as having a disability as defined under the Americans with Disabilities Act? (Select all that apply)



Prefer to self-describe? (%)

- Dysgraphia
- Anxiety

### If you answered yes, does the physical environment of the campus presently support your needs?



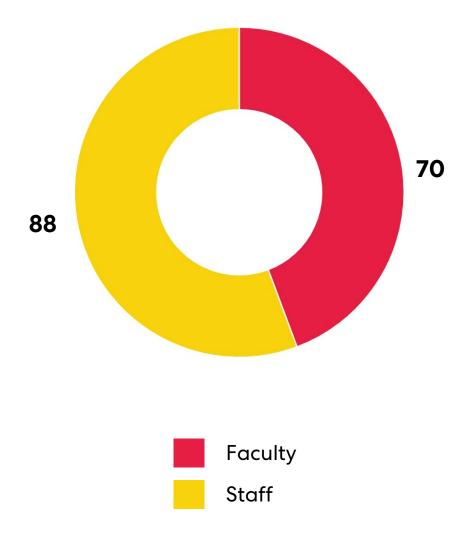
### Prefer to self-describe?

- Accessibility
- Need more private study spaces
- More food options for restricted diets (celiac)

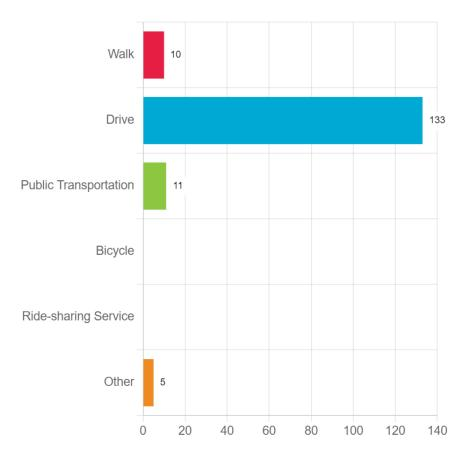
# Faculty and Staff Survey

158 Total Responses

### **158 Total Responses**



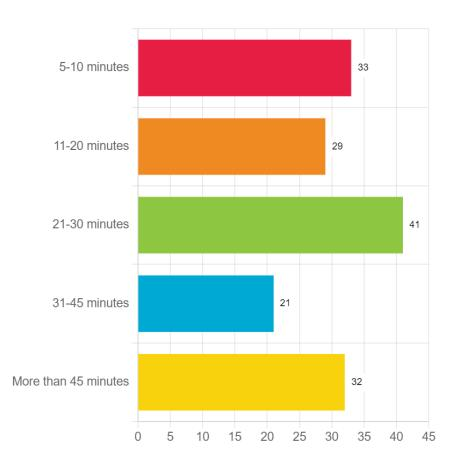
#### How do you typically commute to campus?



#### Other?

Metra

#### How long is your typical one-way commute to campus?



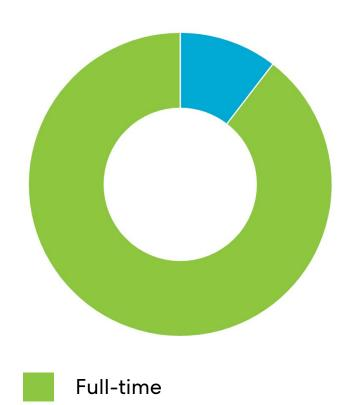
# Where do you typically enter campus?



# Where do you typically park?

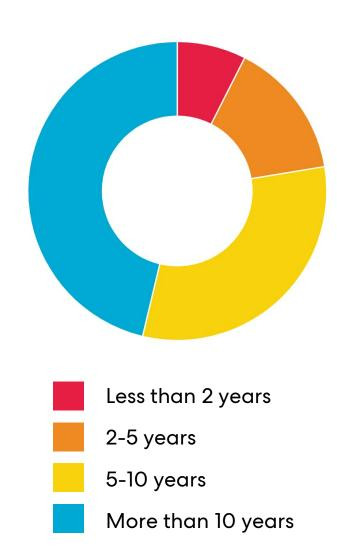


## Are you an adjunct, part-time, or full-time professor?

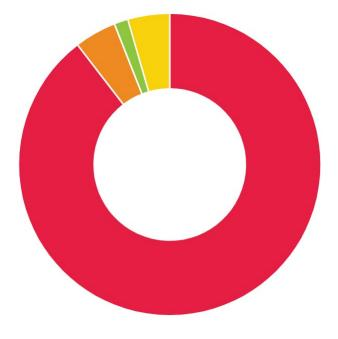


Adjunct

# How long have you worked at the college?

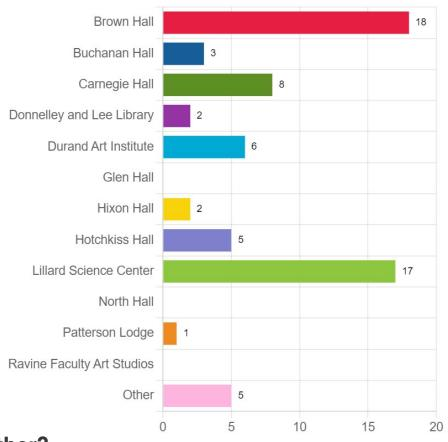


# Please select the option below that describes your on-campus workspace.



- I have a dedicated private office
- I have a dedicated desk in a shared office
- I have a hoteling (i.e. unassigned) space
- I have multiple workspaces

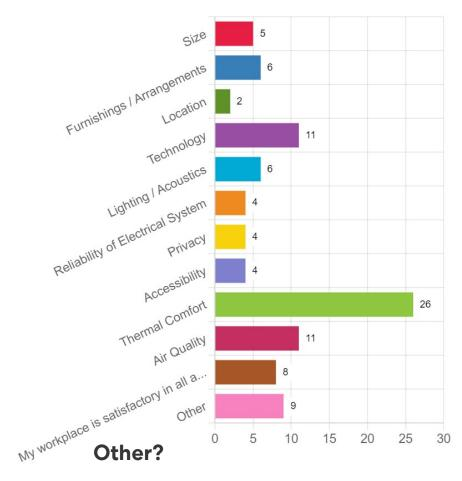
#### Which buildings is your primary office space located in?



#### Other?

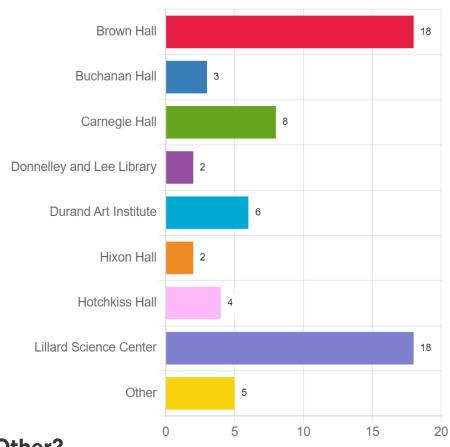
- Reid Hall
- Halas Hall
- Facilities Management

# What, if any, challenges does your primary office space present in executing your job? (select all that apply)



- Rodents
- Bathroom plumbing and flooding
- Not conducive for music
- Accessibility
- Cell service

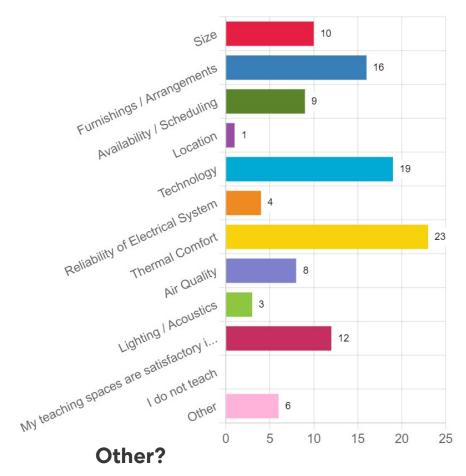
#### Which building is your primary teaching space/classroom located in?



#### Other?

Reid Hall

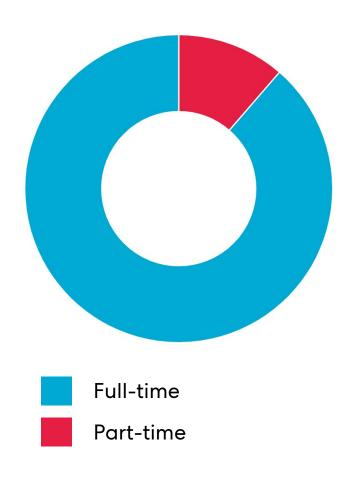
#### Does your primary teaching space/classroom present challenges in executing your job? (select all that apply)



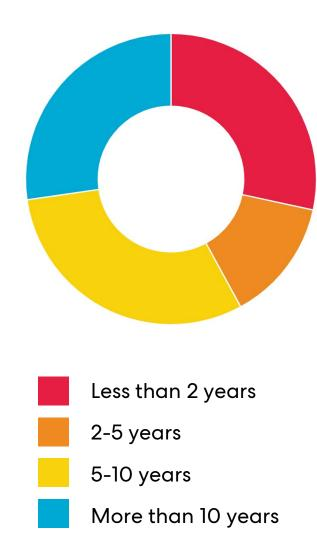
- Movable desks (Buchanan 001)
- Less tiered seating
- Larger classrooms

- Accessibility
- More/better technology
- Cell service

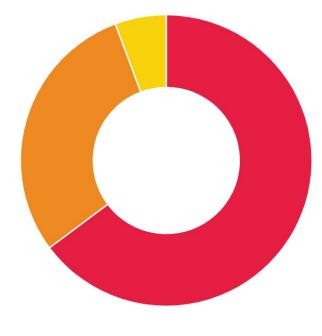
### Are you a part-time or full-time staff member?



# How long have you worked at the college?

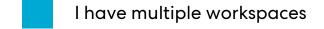


#### Please select the option below that describes your on-campus workspace.

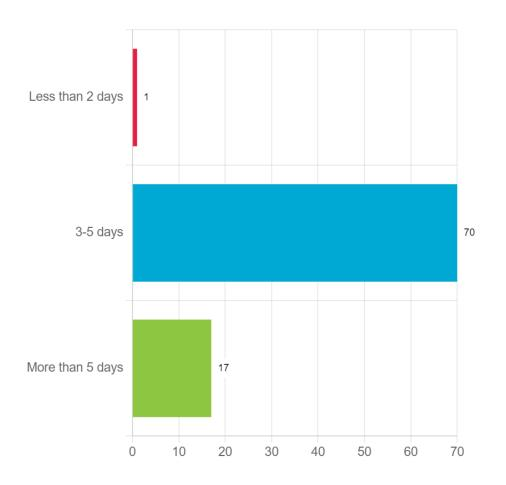




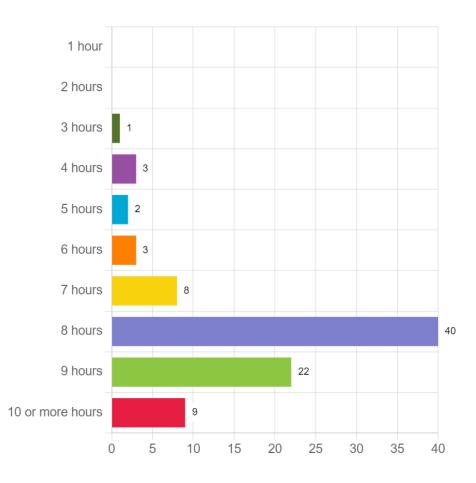




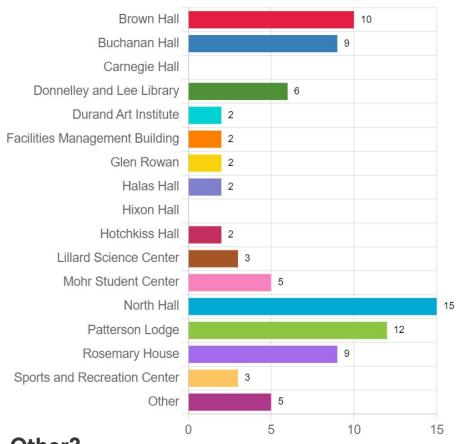
## How many days a week do you typically spend on campus?



## How much time per day do you typically spend on campus?



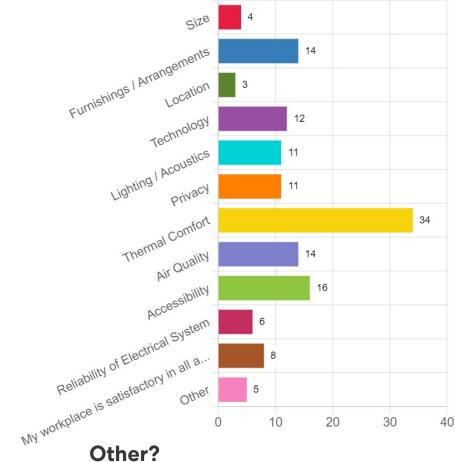
#### Which building is your primary workspace located in?



#### Other?

- Reid Hall
- Halas Hall

#### What, if any, challenges does your primary workspace present in executing your job? (select all that apply)



- - Rodents/Pests
  - Drinkable water
  - Basement flooding problems
  - Wifi

Not working in the same building as coworkers

## Do you have any other thoughts to share about your workspace?

Larger office spaces

Buildings with underutilized space

Departments split up over multiple buildings, less opportunity to work collaboratively

Usually unclean. Pests and rodent problems

Better soundproofing in offices

Replacement of old furniture

**AC/Heating** 

Doors to restrooms are not accessibility-friendly

# Where are your favorite and least favorite outdoor spaces?

#### Legend



Favorite



Least Favorite



# Where are your favorite and least favorite indoor spaces/buildings?

#### Legend

Favorite

Least Favorite



Where do you typically walk on any given day?



Where do pedestrians often run into conflict with cars?



#### How much do you agree with the following statements?

The campus is attractive and helps recruit and retain students, faculty, and staff.

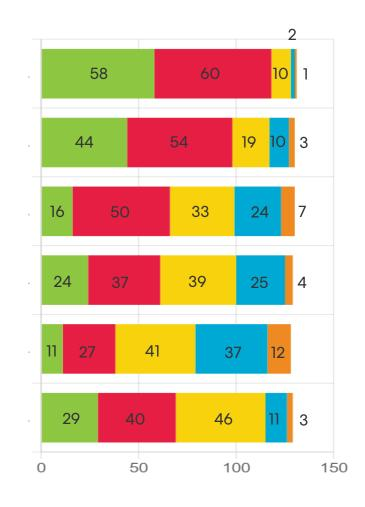
Campus edges are well defined and provide an attractive front to neighbors, visitors and others.

The campus' built environment supports a sense of community.

The campus has a strong physical presence in the local community.

The campus has a strong cultural presence in the local community.

The campus is welcoming to the surrounding community.



#### Legend

Strongly agree

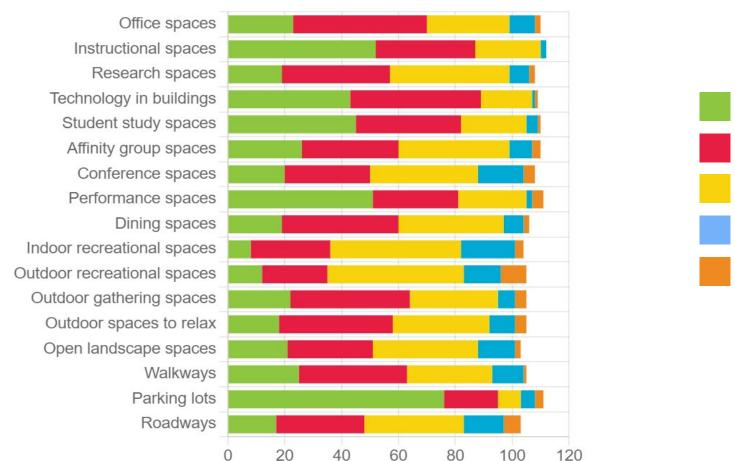
Somewhat Agree

Neutral

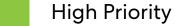
Somewhat Disagree

Strongly Agree

## How would you prioritize investment in the following campus spaces for the 10-year horizon?



#### Legend







Low Priority

Not a priority

What strengths does the campus have that you think should be continued?

Beautiful natural landscaping

Ecological restoration

Outdoor spaces

architecturally significant buildings
-modernize/upgrade inside

Are there any other thoughts or ideas you'd like to share to contribute to the 10-year Master Facility Plan?

More parking

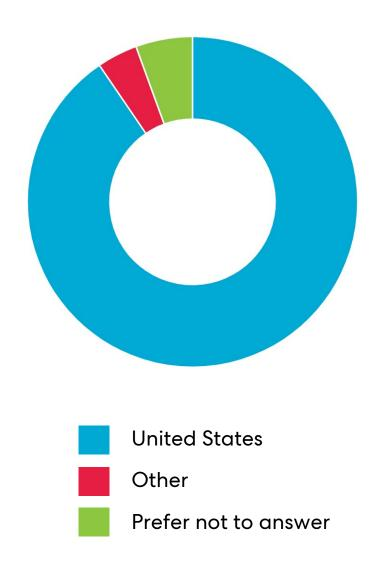
Invest in shared student spaces, dining options, and res halls

More space for Humanities & Arts

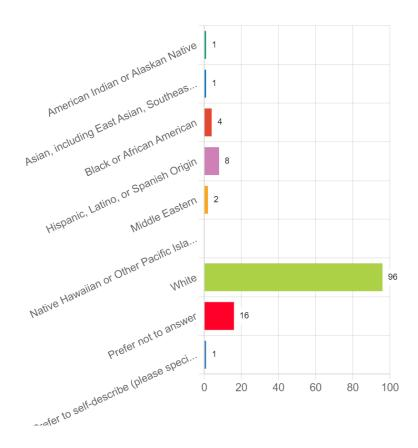
More parking

ADA compliant buildings

#### Please provide your country of origin.



#### Please provide your race/ethnicity (select all that apply).

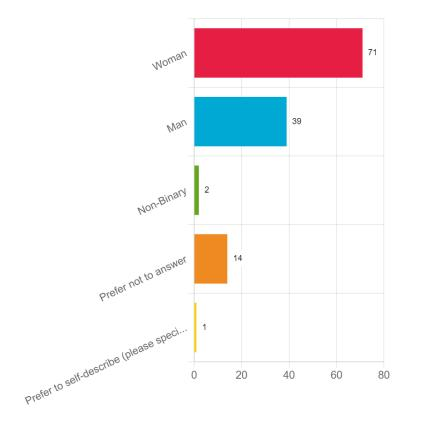


Are there any other racial, ethnic, or heritage groups that you consider yourself to be a part of?

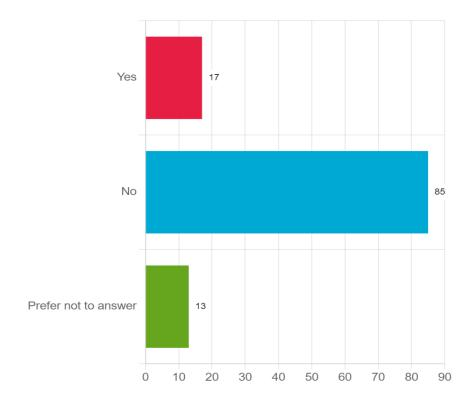
- Eastern European
- Jewish

#### Demographics

How do you currently describe gender? We understand labels can be limiting, so if the following options do not adequately describe your gender, please self-describe below.



#### Do you identify as part of the LGBTQIA+ community?

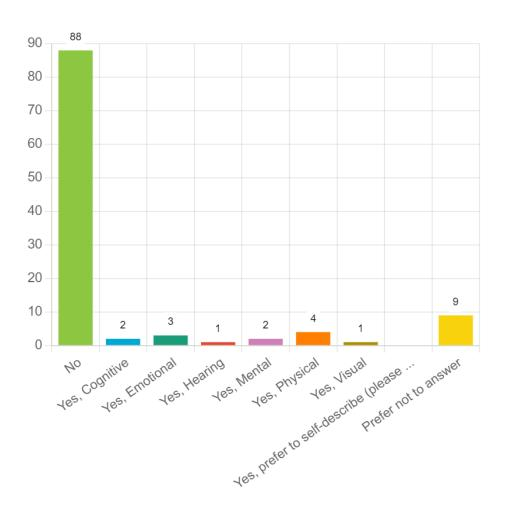


#### Prefer to self-describe?

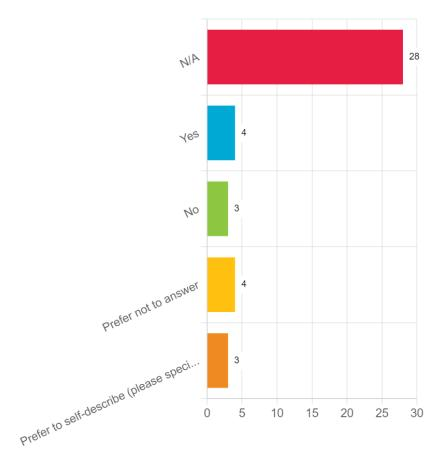
Queer

#### Demographics

#### Do you identify as having a disability as defined under the Americans with Disabilities Act? (Select all that apply)



## If you answered yes, does the physical environment of the campus presently support your needs?



#### Prefer to self-describe?

Accessibility

# Thank You



Perkins&Will